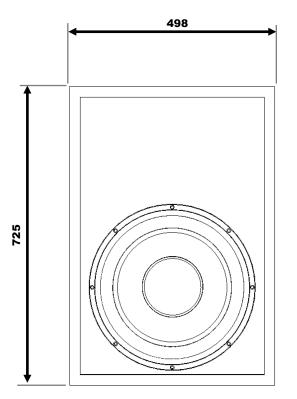




C15S Custom Installation Sub









120

C15S Custom Installation Sub – Specification

C15S		
Specifications	Values	Notes / Comments
Nominal System Impedance	4 ohm	(Z-min 3.4 ohm)
Frequency Response	22-200 Hz	(average response in room +/- 3 dB)
Frequency Roll Off	20 Hz	(-6 dB 20 Hz near field)
Crossover Frequency	Variable	60-200Hz (VA500Blue)
Tweeter	NA	NA
Woofer	1 x 15"	Ultra-Stiff Paper Pulp with fiberglass dustcap
Power Handling	800 watt	Long term IEC-268-5 (cycled input 77-20K Hz)
Power Handling	500 watt	Rated IEC-268-5 (constant input 77-20K Hz)
Recommended Amp Power		VA500 Blue
Sensitivity	91dB	Drive Signal 100mV VA500 Blue Input
Max SPL Continued	118 dB	Sinewave 40-200Hz / THD < 10%
Max SPL Peak	121 dB	Sinewave 40-200Hz / THD < 10%
System Principle		Sealed Full 1" MDF enclosure
Connection	Terminal Gold plating	Screw terminal 6mm Cable
Finish	Paint	Black Vinyl
Cutout	HxW	NA
Cabinet dimensions	HxW	28.54 x 19.60 inch / 725 x 498 mm
Cabinet depth	D	11.73 inch / 298 mm
Dimensions Grille	H x W x D	NA
Weight	Netto	71.6 lbs / 32.5 kg
Accessories		2 x "Brass Brace" Rigid Bracket, 2 x Stacking Couple Straight Brackets, 4 x Rubber Feet, 4 x Foam Protectors





C15S Custom Installation Sub

The Miller and Kreisel C15S sub delivers uncompromising bass in an unapologetic package. Utilizing an ultra-linear 15" high excursion woofer designed to deliver the lowest frequencies, in a vibration isolating enclosure constructed of 25mm MDF. Intended for behind the screen installations this subwoofer still manages all of this in an enclosure no deeper than the S150. Includes

> brackets for surface and wall mounting for additional vibration isolation.

Impedance	4 Ohm
Bass Driver	15" Ultra stiff paper Pulp with fiberglass dustcap
Frequency Response	22-200Hz +/- 3dB

Sensitivity 725 x 498 x 298mm **Dimensions** (S150 Depth)

Cabinet Solid 1" MDF w/Full Center

91dB / 1m

Brace

Finish Black Vinyl with logo

Accessories Mounting Brackets, rubber feet, foam protectors

VA500 Blue Edition

Packaged with the C15S is this dedicated Class D amplifier with high efficiency, cool running and low standby voltage consumption is a further development of the amplifiers built into the popular Miller & Kreisel V Series subwoofers. The Class D switch mode power module is designed with effective power reserves to effortlessly deliver copious amounts of clean power to the C15S sub for

> extraordinary, uncompromising handling of demanding deep bass

Amplifier Power 500W RMS / 800W Peak System Preamp Analog THD <0.5% @ 500W **AC Power** 100-240 VAC 50/60Hz Inputs Line Level RCA L/R Outputs Line Level RCA L/R EQ Switch 3-Position Room Adaptation 1. Center of Wall

3. Placed in a Corner

Controls

2. Near a Corner

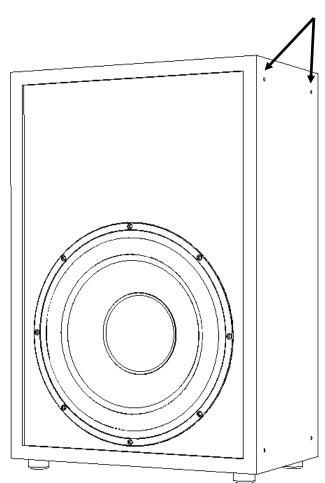
transients.



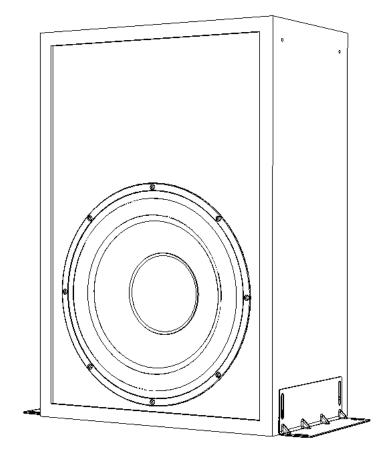




C15S Custom Installation Sub – Accessories



Standard Inserts Mounted on All 4 Faces for Installation Flexibility







Bass Brace x 2 Vertical or Horizontal Tightens Bass Secures Subwoofer in Place



Stacking Coupler x 2 Enables Subwoofer Stacking for Multi-Sub



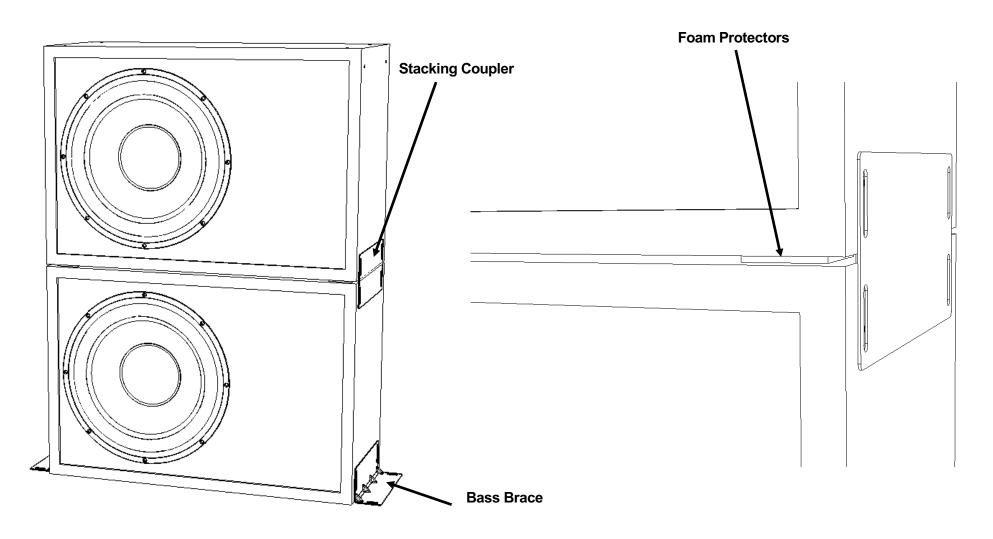
Used Between Subs for Stacking or Against Hard Surfaces to Protect and Absorb Vibration







C15S Custom Installation Sub – Accessories















(e)







(4)