

PCM-220TN

Ref: LDAPCM220TNS01

The PCM-220TN is a 20W high-performance bidirectional projection anti-vandal loudspeaker that complies with EN 54-24 standard for voice alarm.

It offers high quality sound reproduction and intelligible broadcast of voice evacuation messages thanks to its high sound pressure level, low distortion and a broad frequency response range. Its high IP ensures reliable operations over wide temperature and humidity ranges making it ideal for indoor or outdoor applications.

#### Features of the PCM-220TN:

- Complies with EN54-24 standard
- Excellent sound reproduction
- Intelligible voice broadcasting





## **Technical Specifications:**

Model	PCM-220TN		
Reference	LDAPCM220TNS01		
Max power	30 W		
Rated power	20 W (10W x 2)		
Power tapping	20 W / 10 W / 5 W / 2.5 W @ 100V 10 W / 5 W / 2.5 W / 1.25W @70V		
SPL at 20W/1W (100Hz-10kHz)	99 dB (20W/1m) / 87 dB (1W/1m) 87 dB (20W/4m) / 75 dB (1W/4m)		
Rated input voltage	100 V / 70 V		
Rated impedance	500 Ω / 1 kΩ / 2 kΩ / 4 kΩ		
Frequency response	150 Hz ~ 20k Hz (-10 dB)		
Connection	Fire-resistant cable		
Dimensions	Φ140 mm x195 mm		
Weight	3.23 Kg		
Color	White (RAL9003)		
IP protection grade	IP65 (B type according to EN54-24)		
Speaker size	5.25" x 2		
Operating temperature	-25 °C to +55 °C		

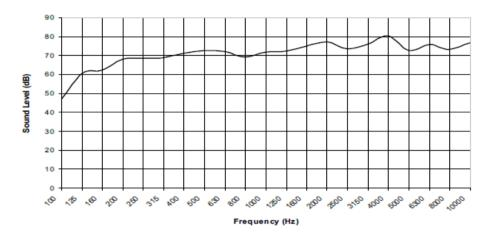
- The reference axis is perpendicular to the centre point of the front grille
- The reference plane is perperdicular to the centre of the referece axis
- The horizontal plane is perperdicular to the centre of the referece plane
- The spec/data was measured using a standard baffle mounting in an anechoic chamber as described in EN 54-24.



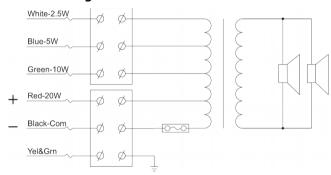
# PCM-220TN

Ref: LDAPCM220TNS01

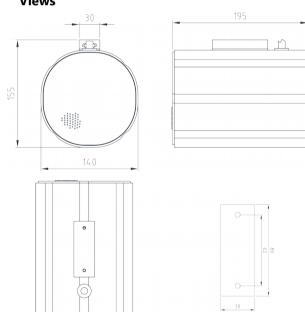
## Frequency response:



#### **Circuit Diagram**



#### Views



## **Dispersion angles**

		Horizontal	Vertical
1 oct. Pink noise	500 Hz	128°	127°
1 oct. Pink noise	1 kHz	161°	162°
1 oct. Pink noise	2 kHz	148°	111°
1 oct. Pink noise	4 kHz	59°	56°

LDA Audio Tech - Severo Ochoa, 31 - 29590 Malaga, SPAIN - Tel: +34 952028805 - www.lda-audiotech.com/en



## PCM-220TN

Ref. LDAPCM220TNS01

## **Installation Instructions and Configuration**

#### Mounting

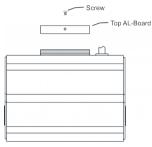
This bidirectional loudspeaker can be directly installed in the ceiling and wall.

#### **Power Settings**

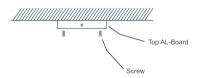
The product comes with a one-meter, fire-resistant six-core cable already attached to the ceramic connector. The cable is a bundle of wires color-coordinated corresponding to the different power taps of the transformer. The cable connector is mounted on the back cover for easy installation.

#### **Installation Instructions**

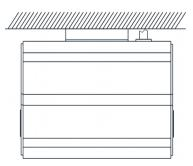
1. Remove loudspeaker from the carton. Use the hex wrench provided to remove the aluminium mounting piece from the bracket.

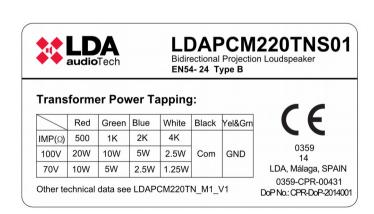


2. Secure aluminium mounting piece to ceiling or wall with screws.



3. Align and slide the loudspeaker to the aluminium mounting piece and then tighten screws with the hex wrench.





LDA Audio Tech - Severo Ochoa, 31 - 29590 Malaga, SPAIN - Tel: +34 952028805 - www.lda-audiotech.com/en